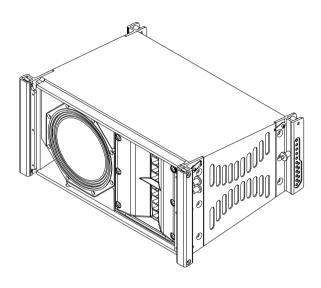
**Electro-Voice** | XLE181 2-Way, High-Output, Very Compact Line-Array Element



# XLE181 2-Way, High-Output, Very Compact Line-Array Element

- Very Compact, Lightweight
- Simple, Quick Integrated Rigging
- 120° Horizontal Coverage
- Bi-Amp or Full-Range Operation
- Neodymium Transducers



The XLE181 is a 2-way using a single 8" neodymium LF transducer and two neodymium 2" voice coil compression drivers combining through 2 hydra plane wave generators into a 120° x 10° waveguide. The XLE181 can be used in biamp or full-range modes using a sophisticated internal passive network. It is designed for use in arrays of four or more elements. The XLE181 delivers full bandwidth audio with precise, predictable coverage control. Integrated rigging with hinge points located correctly between array elements is simple to use and quickly provides uncompromised line array performance.

The XLVC family consists of two full-range systems with dual woofers, two full-range systems with single woofers and a subwoofer system. The dual-woofer versions include the XLD281 with a 120° horizontal coverage pattern and the XLD291 with a 90° horizontal coverage pattern. The single woofer versions include the XLE181 with a 120° horizontal coverage pattern and the XLE191 with a 90° horizontal coverage pattern. LAPS2 modeling software quickly provides array configurations and rigging information. X-Line Very Compact delivers unprecedented performance in applications ranging from live reinforcement to performing arts venues to houses of worship.

# **Technical specifications**

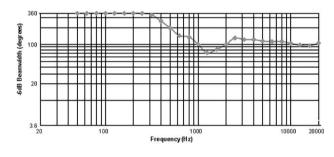
Frequency Response (-3dB):	90 Hz-18 kHz <sup>1</sup>
Frequency Range (-10 dB):	75 Hz-20 kHz <sup>1</sup>
Max Calculated SPL:	137 dB Cont., 143 dB Peak <sup>2</sup>
Horizontal Coverage:	120°
Vertical Coverage:	Array Dependant, Software Definable
Rigging:	Fully Captive Aluminum, 1° increments, 16 elements with 8 to 1 Safety Factor
LF Power Handling:	200W Cont., 800W Peak
HF Power Handling:	80W Cont., 320W Peak
LF to HF Crossover Frequency:	1760 Hz <sup>3</sup>
LF Passband:	1 x 8 inch DVN2080, 16 ohms
HF Passband:	2 x ND2S-8, 16 ohms
Connectors:	2 x NL8
Enclosure:	13-ply birch plywood with EVCoat

Grille:	Galvannealed steel with powder coat paint
Environmental Specifications:	IEC 529 IP24, MIL 810
Dimensions (H x W x D):	9.90 in x 20.30 in x 14.52 in (251 mm x 516 mm x 369 mm)
Net Weight:	38 lb (17.2 kg)
Shipping Weight:	41 lb (18.4 kg)

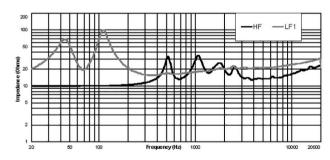
<sup>1</sup>Full Space Measurement of four (4) elements. <sup>2</sup>Full Space Measurement of HF section of four (4) elements, SPL adjusted for 1 m distance. <sup>3</sup>Use EV signal processing or download presets from Electro-Voice website.

# System overview

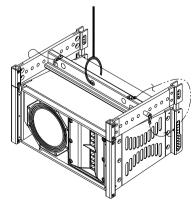
# **Beamwidth:**



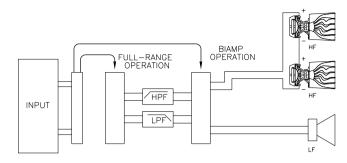
# Impedance:



# **Grid Drawing:**



# **Block Diagram:**

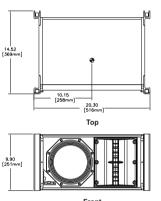


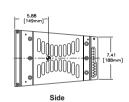
# **Connection Chart:**

(Pins 1 and 2 Pass Through)

	Biamp	Full-Range	
LF:	Pins 2	LF/HF: Pins 3	
HF:	Pins 4	Pins 4 Pass Through	

#### **Dimensions:**





#### Front

### **Compatible System Solutions:**

XLE191 90° Full-Range Line Array Element

XCS312 Triple 12 inch Cardioid Compact Controlled-Coverage Bass Element (Requires AGSE)

# **Compatible System Solutions, Electronics:**

CP3000S Precision Series Power Amplifier

CP4000S Precision Series Power Amplifier

TG5 Tour Grade Power Amplifier

TG7 Tour Grade Power Amplifier

Dx46 Digital Sound System Controller

N8000 NetMax 300 MIPS Digital Matrix Controller

# **Ordering information**

#### XLE181 2-Way, High-Output, Very Compact Line-Array Element Black

XLE full-range cabinet, 1 x 8", 2 x ND2, full-range or biamp mode switchable, 10° vertical angle, 120° horizontal angle, integrated rigging system, black Available in EMEA regions only Order number **EV-XLE181** 

### XLE181 2-Way, High-Output, Very Compact Line-Array Element Black

XLE full-range cabinet, 1 x 8", 2 x ND2, full-range or biamp mode switchable, 10° vertical angle, 120° horizontal angle, integrated rigging system, black Order number **XLE-181-BLKLB** 

### XLE181 2-Way, High-Output, Very Compact Line-Array Element White

XLE full-range cabinet, 1 x 8", 2 x ND2, full-range or biamp mode switchable, 10° vertical angle, 120° horizontal angle, integrated rigging system, white Order number **XLE-181-WHTLB** 

# Accessories

AGSE-BLK Adaptor Grid Black Adaptor grid XCS312 - XLE181, black Order number AGSE-BLK\_GLN

#### AGSE-CCA Adapter Grid Clear Coated

Adapter grid to attach to XLC312; clear coated Order number **AGSE-CCA\_GLN** 

### **CBEAM Coupler Beam**

Coupler beam for connecting XLD/XLE grids Order number CBEAM GLN

#### XGS-4 Groundstack Kit

XGS-4 groundstack kit for XLD or XLE and XCS312 Order number **XGS-4\_GLN** 

#### **XLE GRID**

XLE system aluminum grid for up to 16 x XLE181/ XLE191 Order number **XLE GRID\_GLN** 

#### **XLVC-BGK Bottom Grid Kit**

Bottom grid kit for XLD and XLE systems Order number **XLVC-BGK\_GLN** 

#### XLVC-TAE Tilt Angle Extender Tilt angle extender for XLD and XLE systems Order number XLVC-TAE GLN

#### Represented by:

Germany: Bosch Sicherheitssysteme GmbH Robert-Bosch-Ring 5 85630 Grasbrunn Germany

www.electrovoice.com

Bosch Security Systems, Inc. 12000 Portland Avenue South Burnsville MN 55337 USA

© Bosch Security Systems 2016 | Data subject to change without notice Document Number F.01U.327.407 | Vs4 | 24. Aug 2016