# IPD18E-I INFRASUB™

#### SELE-POWERED & SELE INFRA™ PROCESSED

#### **APPLICATIONS**

Laboratory Reference System

Recording Studio and Mastering

Post Production and Screening Room

Cinema Subwoofer

House of Worship

Theatrical Sound Reinforcement

Nightclub Installation

Surround Sound Low Frequency Effects

#### **DESCRIPTION**

The IPD18E-I is a self-powered and internally Infra™ processed double 18" bass system designed for permanent installation. The internal Minima One™ amplifier and Infra™ processing provides for convenient implementation and wiring. The internal Infra™ integrator, amplifier and loudspeaker process the full range signal into a flat response low frequency acoustic output. The Dynamic Filter™ protection threshold is internally preset to eliminate distortion and accidental overload. This insures the maximum output and robust system protection with virtually no audible effect.

The audio input incorporates an InGenius® balanced line receiver, providing very high common mode rejection, to eliminate noise often present in systems with less optimized grounding and wiring schemes. Low voltage contacts are provided to remotely turn the amplifier on and off.



#### **SPECIFICATIONS**

#### **System Type:**

2 - Infrasub™ Sealed chambers 3 ft³ each

#### **Enclosure:**

18 mm 13-ply birch plywood

#### Finish:

Black Ro Tex™ True water born environmental finish

#### Grille:

16 Gauge black power coated perforated steel

#### **Low Frequency Components:**

2 - EL-18A 18" Extended Transducers, Infra™ cone, 3" Voice coil, 120 oz. Magnet

# Input Connector:

XLR 1/4" combo with XLR loop through

# Internal Amplification:

Minima One™

#### Input Impedance:

48K Ohms

#### Input CAL Sensitivity:

+4 dBu

# Maximum Continuous Amplifier Power:

1350 W into 4 Ohms

#### High Pass Filter:

Switchable: -6 dB @ 8 Hz; @ 50 Hz; @ 95 Hz

#### **LED Indicators:**

Green - On

Yellow - Dynamic filter threshold Red - System fault or sleep mode

#### **Mains Voltage Requirements:**

Auto sensing
Universal voltage range
88 Volts minimum to 270 Volts maximum

#### **Mains Current Requirements:**

4.6 Amps @ 120 Volts 2.3 Amps @ 240 Volts

#### Hardware:

8 - Machined aluminum speaker mounting clamps

Optional F6 rigging points available

## Fly Points Safe Working Load:

200 lbs.

#### Crossover Type:

Internal Infra™ Integrator Inside

#### Frequency Response:

8 Hz to 95 Hz ±3 dB

#### **Low Frequency Limit:**

8 Hz

# Maximum Calculated Continuous Acoustic Output:

Half Space @ 1 Meter

10 Hz - 96 dBSPL

20 Hz - 108 dBSPL

40 Hz - 124 dBSPL

80 Hz - 130 dBSPL

#### Polarity:

A positive asymmetrical signal applied to pin 2 will result in a positive asymmetrical acoustical pressure

#### Dimensions:

43.5"h x 22"w x 18"d 111 cm x 56 cm x 46 cm

#### Weight:

132 lbs 60 kg

#### **Custom Finishes:**

Optional custom finishes include white or unfinished ready to paint.

INFRA™, INFRASUB™, MINIMA ONE™ and DYNAMIC FILTER™ are trademarks of Modular Sound Systems, Inc. BAG END® is a registered trademark of Bag End, Inc.



# IPD18E-I INFRASUB™

#### **ABOUT INFRASUB™ TECHNOLOGY**

Almost all designs and specifications for subwoofer systems are fixated on the frequency response domain. However, the impression of power and quality of a loudspeaker is equally related to the time domain. The long wavelengths associated with low frequencies, make this particularly true with subwoofers. Likewise, the maximum SPL is not a very reliable way to judge the impact of a subwoofer. A poor time domain performer will not have the same impact or natural musically connected sound as a Time-Aligned<sup>TM</sup> Infra<sup>TM</sup> system. The reason that an Infra<sup>TM</sup> subwoofer sounds dramatically better is because of its superior time domain performance, as well as its extended low




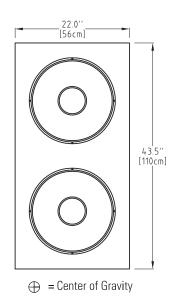
frequency response. The Infra™ subwoofer maintains the bass energy in a tight packet, aligned with the upper range signal, providing a greater body impact and a seamless musical connection with the main loudspeakers. Conventional subwoofer designs perform so poorly in the time domain because designers have used methods that sacrifice the phase response for more control over the frequency response (e.g.: steep low pass filter slopes, vented speaker enclosures, and narrow bandwidth systems). With the Infra™ technique, we do not degrade the phase response while extending the frequency response. While the Infra™ dual Integrator does function as the system crossover, it does so without using a conventional low pass filter. The Infra™ integrator applies an inverse electrical response to the acoustical response of the Infra™ loudspeaker in its sealed enclosure. This provides both the upper frequency roll off and the extended frequency response while maintaining the hi sound quality often associated with a sealed box design. When comparing a genuine Bag End® Infra™ loudspeaker system to any other, our technology and design is easy to hear and appreciate. The dramatic clarity, realism, and overall pleasant sound of an Infra™ system is well noted throughout the world.

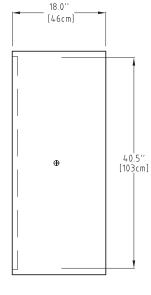
# ABOUT MINIMA ONE™ AND INFRA™ SELF PROCESSING

Infra™ self processed systems incorporate our analog Infra™ dual integrator, as used in our rack mount processors, into the Minima One™ input circuit. The Dynamic Filter™ protection is included and preset to the amplifiers sensitivity requiring no external setup. Infra™ Self Powered systems accept a full range line level audio signal, to provide the extended low frequency acoustical response, as well as a uniform roll off of the upper range of the subwoofer. The upper response of the Infra subwoofer is not adjustable, so blending the upper range speaker system into an Infra™ subwoofer is typically accomplished by high passing the upper range speaker, to properly blend with the subwoofer. The Minima One™ amplifier is both a high fidelity and a high efficiency amplifier. With efficiency well over 80%, it provides more power to the loudspeakers and creates less heat in the amplifier. In real world applications there is practically no heat emitted from the amplifier and thus it requires no cooling fan. Switching at 250 kHz with single cycle error correction insures extremely low distortion and high reliability. The power factor corrected AC power input, automatically and continuously adapts to any voltage between 88 and 270 volts making the Minima One™ convenient and stable to operate on any power grid in the world.

### **DIMENSIONS**



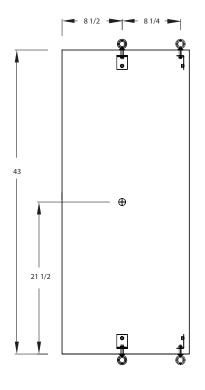




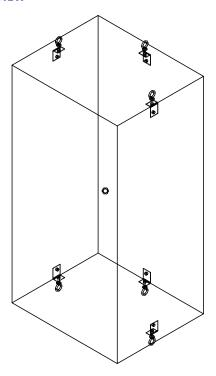


# IPD18E-I INFRASUB™

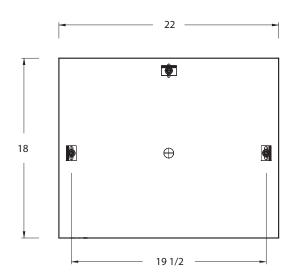
### **SIDE VIEW**



### **ISOMETRIC VIEW**



# **TOP VIEW**



# **KEY**

Center of Gravity: +

# **WARNINGS**

Mounting and rigging loudseapers requires experienced professionals. Improperly installed loudspeakers can result in property damage, personal injury, death and/or liability to the installing contractor.

# **FLYPOINTS**

This optional hardware packet includes flypoints as shown

plus 3 x 5/16" - 18 forged shoulder eyebolts

